

#### **Understanding Cancer by Whole Genome Studies**

Authors: Christof von Kalle Submitted: 5. November 2016 Published: 5. November 2016

Volume: 3 Issue: 6

Keywords: cancer, whole genome studies, bioethics, symposium

DOI: 10.17160/josha.3.6.248

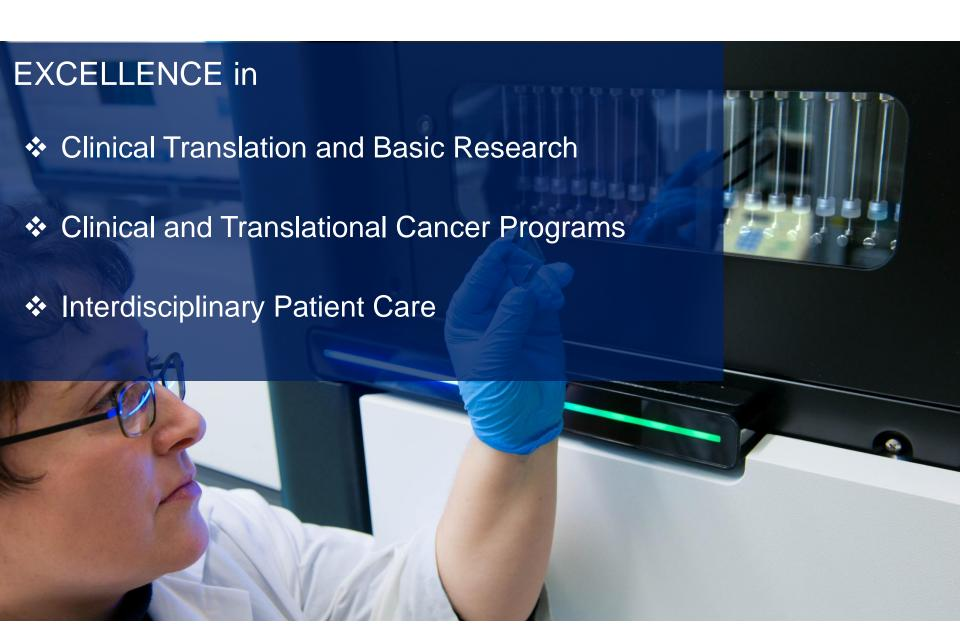


Journal of Science, Humanities and Arts

JOSHA is a service that helps scholars, researchers, and students discover, use, and build upon a wide range of content



# Oncology – A Leading Topic in Heidelberg



# NCT - Interdisciplinary Patient Care

# Heidelberg University Medical School

61.210 Inpatients, 50.042 Day Hospital Cases

G-DRG Case-Mix 2012: 109.975 Index: 1,797

426.760 Outpatient cases / 1.029.920 Visits (2012)

Clinical Care

## NCT 2013

Newly Diagnosed Patients: 9.802

Out-Patient Visits: 55.235

Treatments: 19.300

Patients Enrolled in Clinical Trials: 20,4% 232 Clinical Trials, >70 HD IITs (2010/2012)

Cancer Research Grants

**DKTK** 

# NCT 1.0 – Principles & Practice













**Creating Interdisciplinarity** 

# NCT 2.0 – New Building & Structures













# **IDENTITY & VISIBILITY**





# SCIENTIFIC & CLINICAL EXCELLENCE

# NCT 3.0 - Strategic Aims





## NCT 3.0 – Programmatic Funding

## **Building Extension**





# **NCT** Dresden





# **FUNDING**

Up-to €15 Mio p.a. in 2019 New Research Building CCC Building funded by DKH

# PROFILE AREAS / RECRUITMENTS

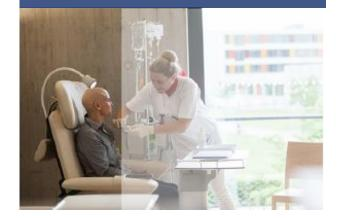
- Innovative Medical Oncology
- Translational Research
- Radioimaging
- Theragnostics
- ❖ Link-up DKFZ HIPO, NCT POP & NCT MASTER
- Immunotherapy
- Systems Biology
- Multidisciplinary Profile Areas

# NCT 3.0 - Profile Areas to be Expanded



# **DELIVER**

- ❖NCT Precision Oncology
- Novel, Innovative Treatment Concepts
- Clinical Trials & Biobanking Infrastructure/Expertise




# **EXCEL**

- Molecular Stratification
- Immunotherapy
- Profile Areas -Neurooncology Pancreatic Cancer, Radiooncology, Lung Cancer, Prostate Cancer
- NCT OncoCheck-Programm
- Innovative Oncological Imaging
- Molecular Tumor Pathology
- Biomarker Platform
- NCT DataThereHouse & Cancer Registry
- New Programs CardiOncology, Palliative Oncology, Hematology
- NCT Basic Research Pipeline

# **GROW**

- Partnerships
- Funding Programs
- Recruitments
- **❖**Talents
- Facilities



# NCT Precision Oncology Program



STRATIFIED ONCOLOGY

CLINICAL EVALUATION & TRIALS

RISK STRATIFICATION
INDIVIDUALIZED
THERAPY
PREVENTION

DATA INTEGRATION

TARGET EXPLOITATION

TARGET CHARACTERIZATION

TARGET IDENTIFICATION

# NCT DataThereHouse

Organized in SAP HANA

NCT OMICS

PATIENT ADMISSION - DOCUMENTATION - BANKING

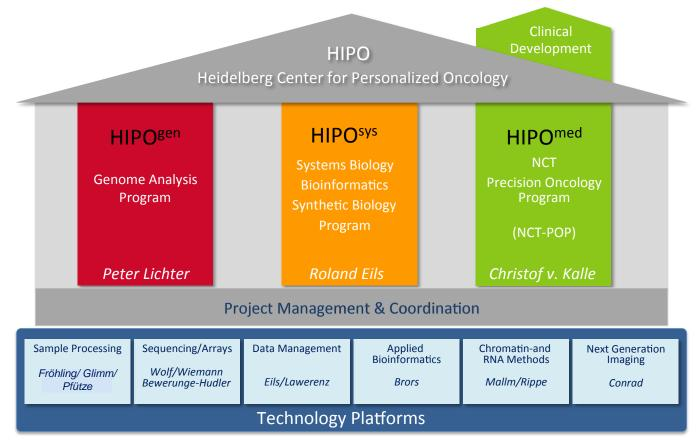
# The Paradigm Shift: Imaging each Individual Patient's Cancer At the Molecular Level





# Heidelberg Center for Personalized Oncology











# **NCT Precision Oncology Program**

**Biomaterials** 



# Stratified Oncology

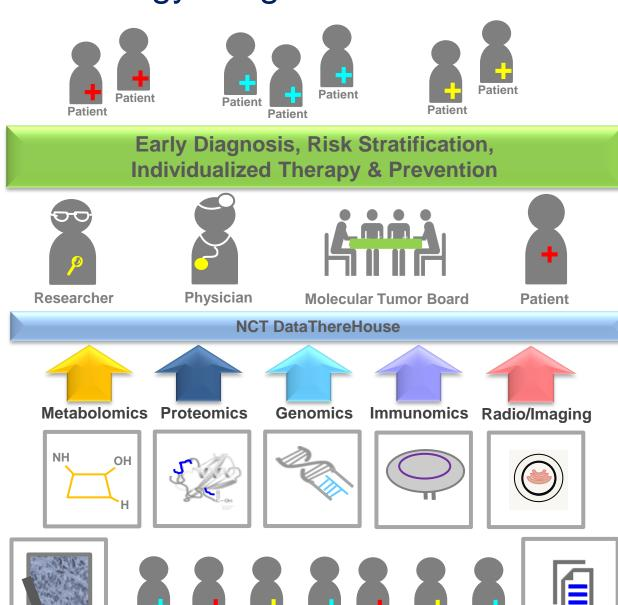
Clinical Evaluation / Trials

Target Exploitation

Target Charaterization

Target Identification

Patient Admission Documentation Banking



**Patient** 

**Patient** 

**Patient Patient** 

**Patient** 

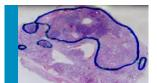
**Patient** 

**Clinical Data** 

# **NCT MASTER Workflow**





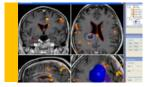












PATIENT ADMISSION ENROLLMENT CLINICAL DATA

DIAGNOSIS & SAMPLING

**NCT OMICS** 


BIOINFORMATICS CLINICAL REPORT

MOLECULAR TUMOR BOARD

INDIVIDUALIZED THERAPY & TRIALS

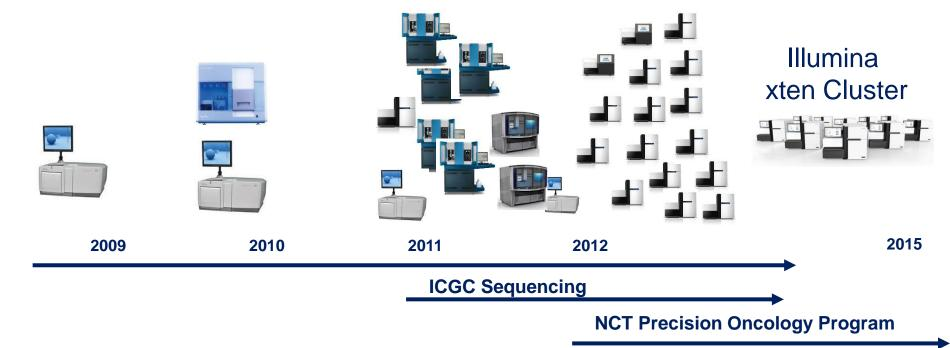
RESPONSE RESISTANCE PREVENTION





# National High Throughput Sequencing Core Unit







dkfz. INFORM hipo dkfz.



Deutsches Konsortium für Translationale Krebsforschung

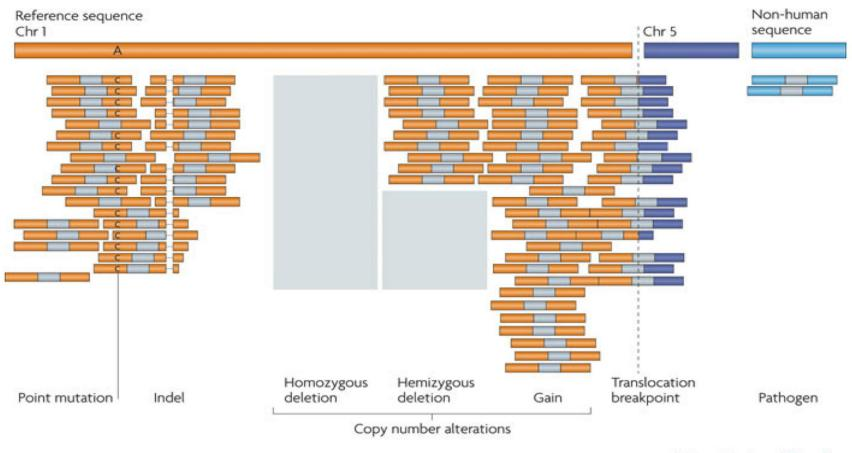


# DNA Sequencing Methods Applied in Oncology (





# Cancer genome sequencing



Nature Reviews | Genetics

Meyerson, Nat Rev Genet 2010

# **Applied Bioinformatics**





**PRIMARY ANALYSIS**  **SECONDARY ANALYSIS** 

**OneTouchPipeline** 

Pathogen integration

Ploidy prediction

**INDELs** 

**SNVs** 

Copy number

variants

Structural **Variants** 

**Alternative** 

**Splicing** 

alignment

fastq QC

**RNA** sequences

duplicates

DNA sequences

lane merging

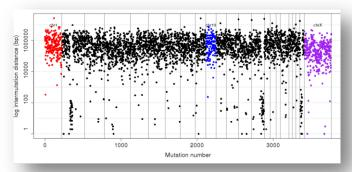
calculate coverage

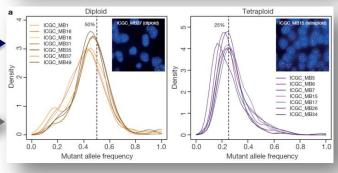
genotype matching

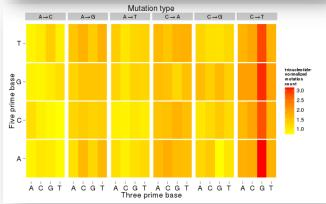
Mutation in RNAseq?

> Mutation annotation

**TERTIARY ANALYSIS:** "INTERPRETATION"

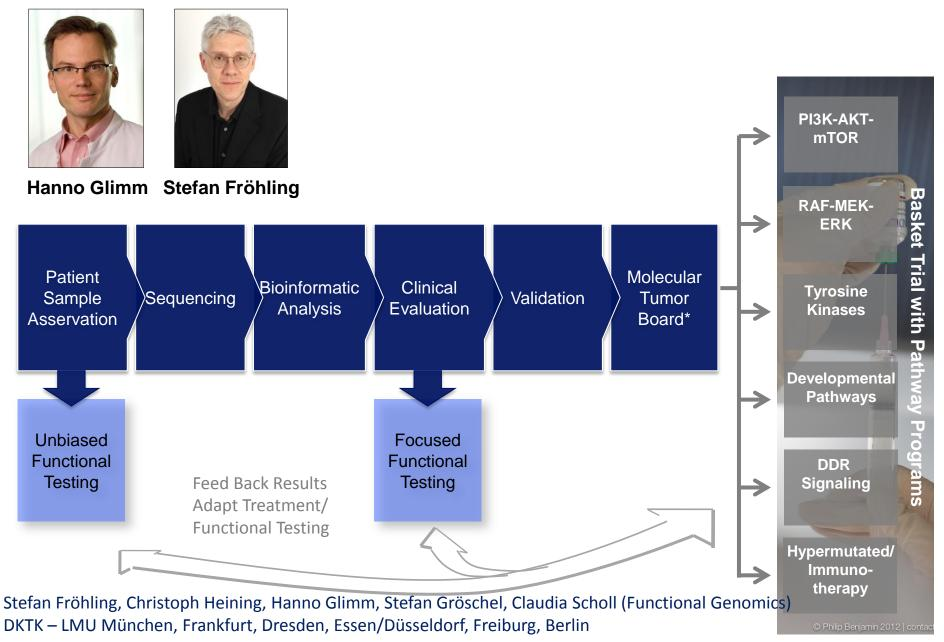






# NCT MASTER – Registry & Interventional Trial



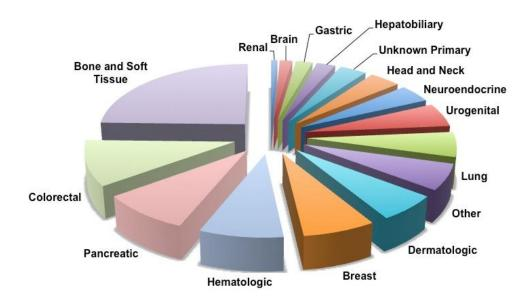


# NCT MASTER – Registry & Interventional Trial

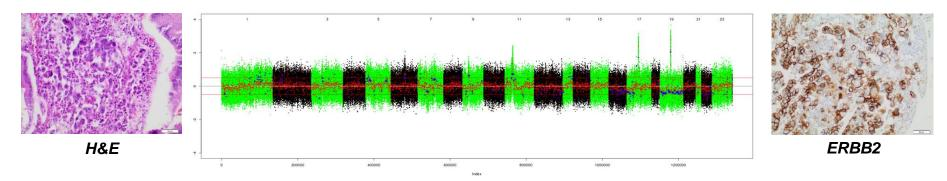
### **CURRENT STATUS**







# NCT MASTER – Case Report I)

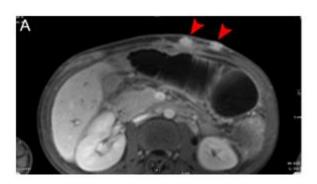


#### Metastatic gallbladder carcinoma

 Peritoneal and cutaneous metastasis during adjuvant chemotherapy with oxaliplatin/gemcitabine

#### Amplification of chromosome 17q12, including *ERBB2*

- Outlier ERBB2 mRNA expression
- ERBB2 protein expression by immunohistochemistry (3+ according to ASCO guidelines)



Dual ERBB2 blockade: trastuzumab/pertuzumab

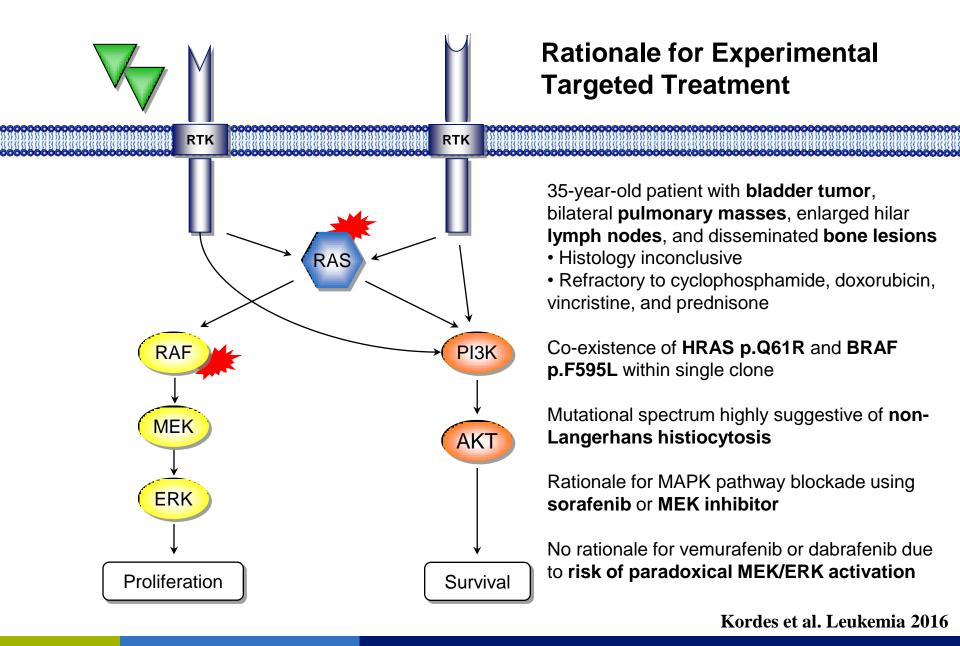


Complete remission for >12 months



# NCT MASTER - Case Report II)

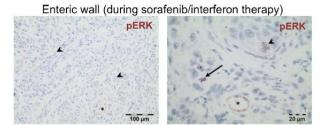




# NCT MASTER – Case Report II)







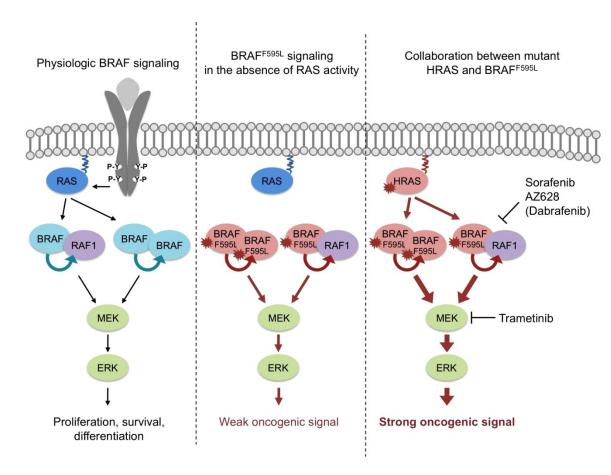
Loss of phosphorylated ERK expression in tumor cells after 3 weeks of **sorafenib** and interferon alpha treatment

Frequent coexistence of intermediate-activity BRAF mutations and oncogenic RAS in various cancers

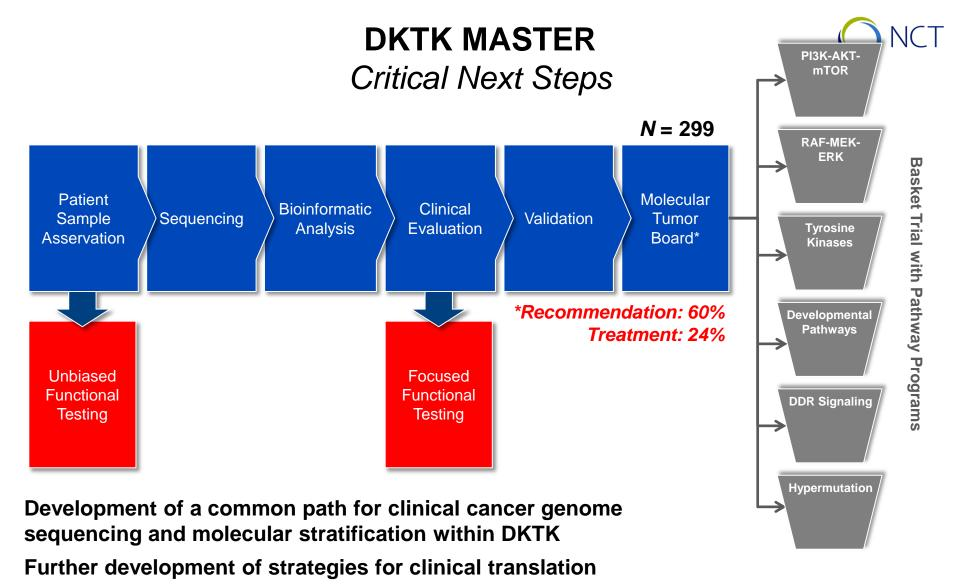
Wan et al. Cell 2004

COSMIC database

# Rationale for Experimental Targeted Treatment



Cooperative activity of BRAF p.F595L and HRAS p.Q61R in aggressive histiocytic sarcoma



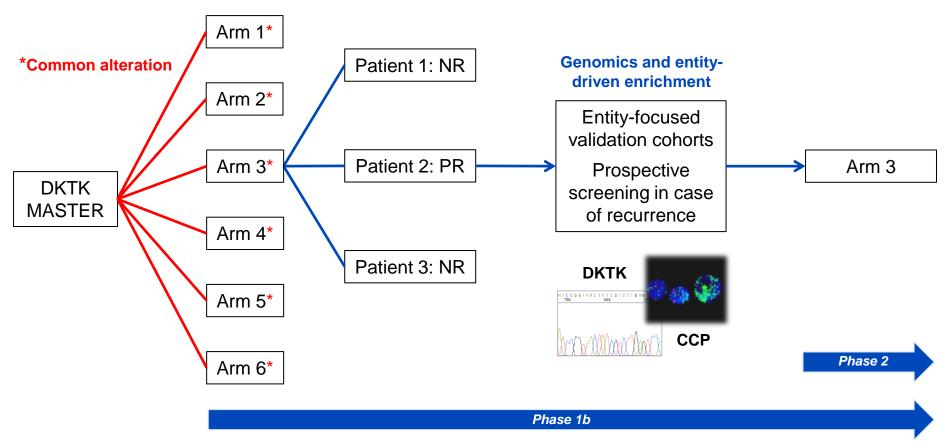


Refinement and expansion of strategies for functional annotation

# **Strategies for Clinical Translation**



# Continuous Reassessment with Flexible Extension – CRAFT




#### **Study Arm Level**

Responsible investigators, statistical planning/assessment, molecular pathology, prospective enrichment strategy, phase 1b/2a switch

Richard Schlenk (Ulm) Meinhard Kieser (Heidelberg)



# INFORM = INdividualized therapy FOr Relapsed Malignancies in childhood











**Angelika Eggert** 

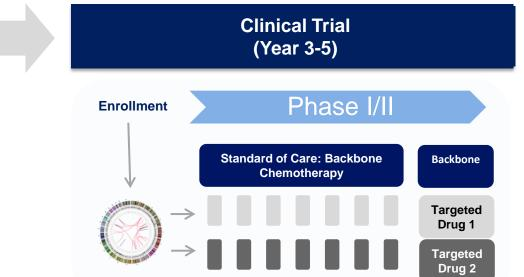
**Olaf Witt** 

**Peter Lichter** 

Stefan Pfister

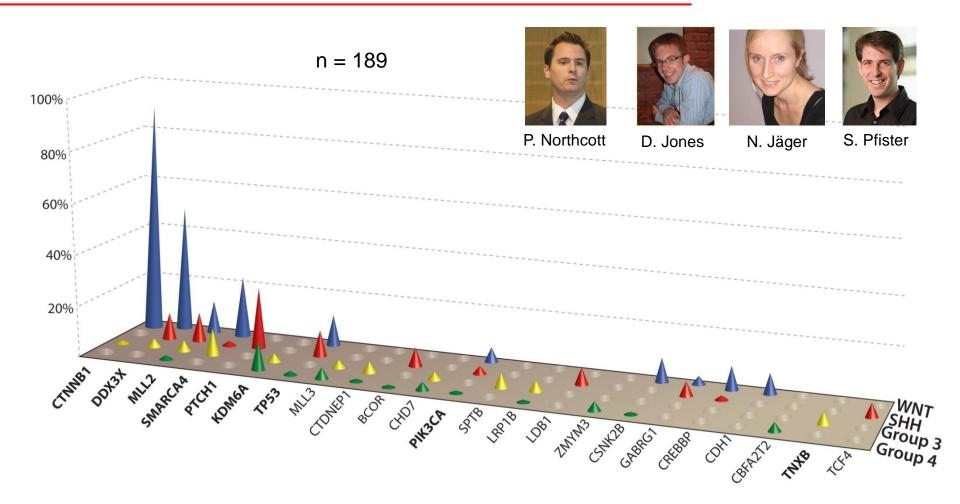
# Feasibility-Registry Study (Year 1+2)

ALL	AML
HGG (incl. DIPG)	Medullo/Ependym.
Ewing Sarcoma	Neuroblastoma
NHL	Osteosarcoma
Rhabdomyosarcoma	Rhabdoid Tumors



# Somatic 'drivers' in medulloblastoma





Northcott et al., Nature Reviews Cancer 2012

# What else is out in the genome

# ARTICLE

doi:10.1038/nature13379



## RESEARCH ARTICLE

doi:10.1038/nature12477

MOBILE DNA IN CANCER

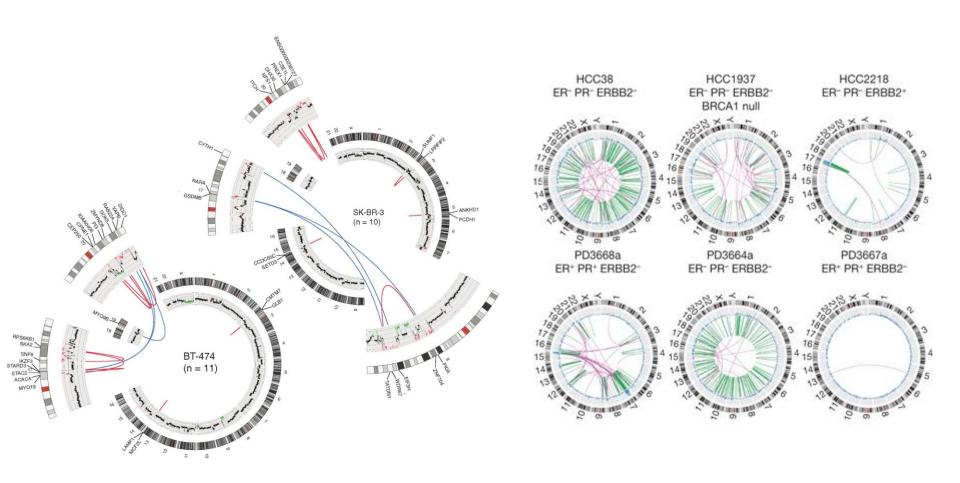
cesses in

Extensive transduction of nonrepetitive DNA mediated by L1 retrotransposition in cancer genomes

Jose M. C. Tubio,¹ Yilong Li,¹\* Young Seok Ju,¹\* Inigo Martincorena,¹ Susanna L. Cooke,¹

# High abundance of fusion genes in breast cancer ONCT





# A Single Oncogenic Enhancer Rearrangement Causes Concomitant *EVI1* and *GATA2* Deregulation in Leukemia

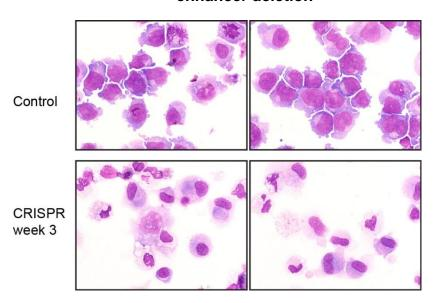


Stefan Gröschel<sup>1, 2, 9</sup>, Mathijs A. Sanders<sup>1, 9</sup>, Remco Hoogenboezem<sup>1</sup>, Elzo de Wit<sup>3</sup>, Britta A.M. Bouwman<sup>3</sup>, Claudia Erpelinck<sup>1</sup>, Vincent H.J. van der Velden<sup>4</sup>, Marije Havermans<sup>1</sup>, Roberto Avellino<sup>1</sup>, Kirsten van Lom<sup>1</sup>, Elwin J. Rombouts<sup>1</sup>, Mark van Duin<sup>1</sup>, Konstanze Döhner<sup>2</sup>, H. Berna Beverloo<sup>5, 6</sup>, James E. Bradner<sup>7, 8</sup>, Hartmut Döhner<sup>2</sup>, Bob Löwenberg<sup>1</sup>, Peter J.M. Valk<sup>1</sup>, Eric M.J. Bindels<sup>1</sup>, Wouter de Laat<sup>3</sup>, Ruud Delwel<sup>1, ...</sup>

#### Dual gene deregulation in inv(3) AML

# inv(3) GATA2 enhancer CRISPR/Cas9 ?

# Monocyte/macrophage differentiation upon enhancer deletion

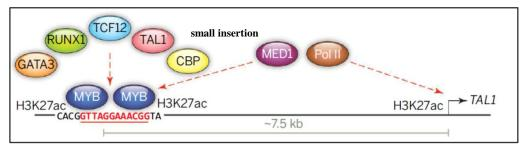


# Examples of other NonCodingMutations:

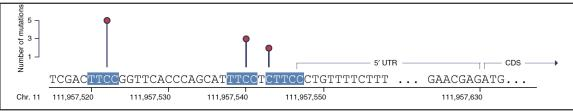
• Mansour et al., 2014, Science 346, 1373: An oncogenic super-enhancer formed through somatic mutation of a noncoding intergenic element. (R. Young)

(T-ALL)

(Bladder Ca.)



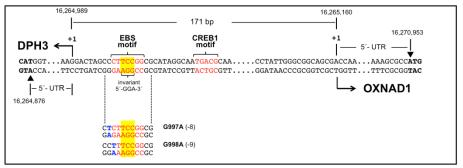
• Weinhold et al., 2014, Nat. Genetics 46, 1160: Genome-wide analysis of noncoding regulatory mutations in cancer. (*PLEKHS1*, *WDR74*) (C. Sander)



• Denisova et al., 2015, Oncotarget 6, 35922: Frequent DPH3 promoter mutations

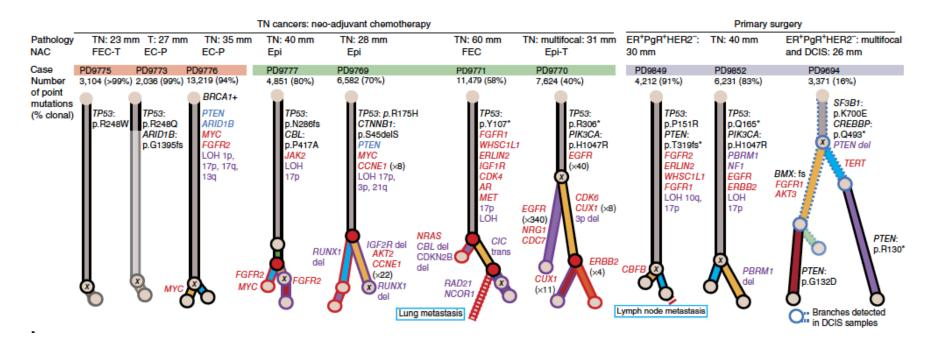
in skin cancers (R. Kumar) (skin cancer: SCC, BCC)





# Assessing heterogeneity/clonality/evolution





- highly variable subclonal diversification
- no strict temporal order
- alterations in driver genes occurring early in some tumors and late in others
- resistance to therapy and invasive potential arose from subclones that were detectable in early lesions
  - => Necessity to include subclonal and longitudinal analysis in clinical trials of primary breast cancer

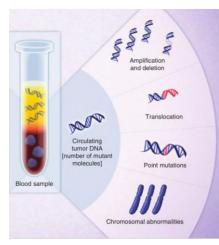
Yates et al. 2015

# LIQUID BIOPSIES

Analysis of body fluids: Blood, Plasma, Sputum, Urine, Spinal Fluid

Focus on circulating tumor cells (CTCs) and circulating tumor DNA (ctDNA), for

- Prognosis
- Prediction
- Molecular Heterogeneity
- Identification of drug targets
- Monitoring of therapy response
- Monitoring of resistence mechanisms



Haber et al. Cancer Discov 2014

"non"-invasive approach to generate genetic tumor profiles

# **Functional Genomics**



# Development of experimental systems for functional validation

Immortalized non-transformed cell lines

Cancer cell lines

Introduction/modification of genetic alterations by lentiviral gene or shRNA transfer or CRISPR/Cas9 technology

Functional annotation of molecular lesions

- Viability/proliferation
- Apoptosis/cell cycle
- Anchorage independence
- Invasion/migration
- Pathway activation
- Others

Tumorigenicity (mouse, CAM)

of

2 Unbiased identification of functional dependencies

- Genome-wide or targeted shRNA screens
- Genome-wide or targeted CRISPR/Cas9 screens

Stefan Fröhling, Claudia Scholl, Michael Boutros (NCT Heidelberg/DKFZ) and Frank Buchholz (NCT Dresden)

In vitro

# NCT DataThereHouse



**PHYSICIAN** 

**SCIENTIST** 

**TUMOR BOARD** 

**CASE MANAGER** 

# Display Data from Various Sources for a Comprehensive Overview of Information Relevant for Personalized Treatment

**SEQUENCING DATA** 

**ARRAY DATA** 

**CLINICAL PATHWAYS** 

**UNSTRUCTURED DATA** 

INDIVIDUALIZED TREATMENT PLAN

**DOCTOR'S LETTER** 

STRUCTURED DATA

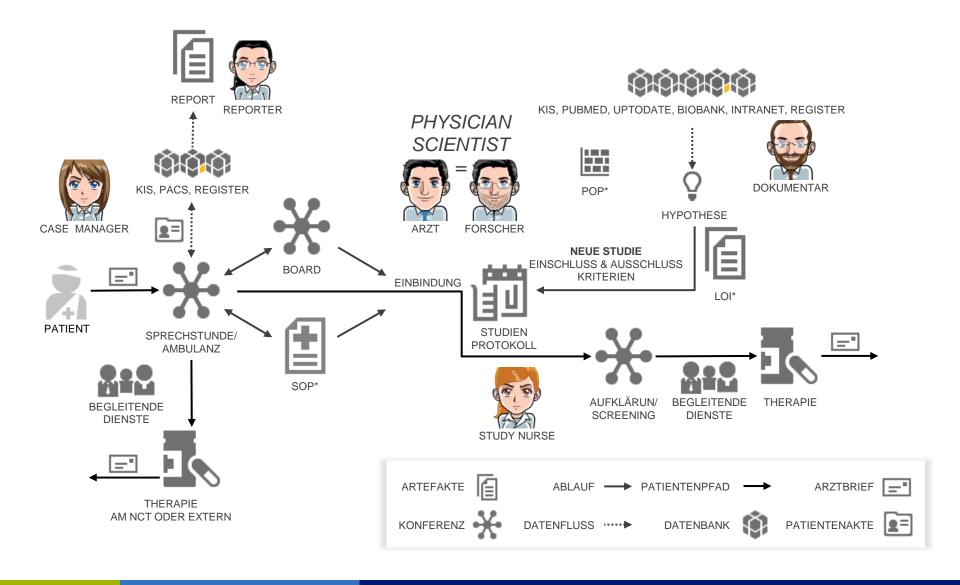
**STUDY NURSE** 

**DOCUMENTALIST** 

# NCT DataThereHouse



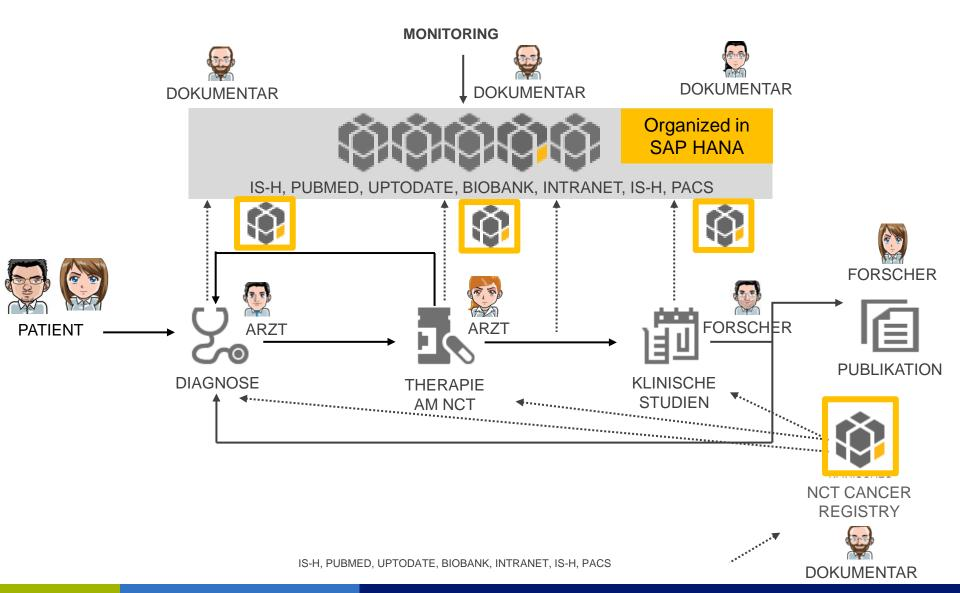
## **Current Scenario**



# NCT DataThereHouse



# NCT Clinical Development Strategy





# Translational Oncology...





# **NCT** Partnerships



#### **Academic Collaboration**









## Joint Industry-Academia Collaboration







# Cancer Core Europe Consortium Centers













# NATIONAL CENTER FOR **TUMOR DISEASES**



